

#### Elegant Designs Decorative Wood Serving Tray w/ Handles, "Farm Fresh"



Farmhouse Style Wooden Serving Tray

Gray Wash Finish

Use to serve food, drinks, appetizers, dessert, charcuterie boards, breakfast in bed and more!

Perfect for a variety of home décor purposes and makes for an excellent centerpiece for your dining table, kitchen counter, coffee table, or ottoman.

On-trend farmhouse design will compliment any theme.



995

#### Elegant Designs Decorative Wood Serving Tray w/ Handles, "Gather"



Shown: HG2000-GGH

Farmhouse Style Wooden Serving Tray

Gray Wash Finish

Use to serve food, drinks, appetizers, dessert, charcuterie boards, breakfast in bed and more!

Perfect for a variety of home décor purposes and makes for an excellent centerpiece for your dining table, kitchen counter, coffee table, or ottoman.

On-trend farmhouse design will compliment any theme.



#### Elegant Designs Decorative Wood Serving Tray w/ Handles, "Thankful"



Farmhouse Style Wooden Serving Tray

Natural Wood Finish

Use to serve food, drinks, appetizers, dessert, charcuterie boards, breakfast in bed and more!

Perfect for a variety of home décor purposes and makes for an excellent centerpiece for your dining table, kitchen counter, coffee table, or ottoman.

On-trend farmhouse design will compliment any theme.

Shown: HG2000-NTF



#### Elegant Designs Decorative Wood Serving Tray w/ Handles, "This is Us"



Farmhouse Style Wooden Serving Tray

Natural Wood Finish

Use to serve food, drinks, appetizers, dessert, charcuterie boards, breakfast in bed and more!

Perfect for a variety of home décor purposes and makes for an excellent centerpiece for your dining table, kitchen counter, coffee table, or ottoman.

On-trend farmhouse design will compliment any theme.

Shown: HG2000-NTU



#### Elegant Designs Decorative Wood Serving Tray w/ Handles, "Our Nest"



Farmhouse Style Wooden Serving Tray

Rustic Gray Finish

Use to serve food, drinks, appetizers, dessert, charcuterie boards, breakfast in bed and more!

Perfect for a variety of home décor purposes and makes for an excellent centerpiece for your dining table, kitchen counter, coffee table, or ottoman.

On-trend farmhouse design will compliment any theme.

Shown: HG2000-RG0



#### Elegant Designs Decorative Wood Serving Tray w/ Handles, "Family"



Farmhouse Style Wooden Serving Tray

White Wash Finish

Use to serve food, drinks, appetizers, dessert, charcuterie boards, breakfast in bed and more!

Perfect for a variety of home décor purposes and makes for an excellent centerpiece for your dining table, kitchen counter, coffee table, or ottoman.

On-trend farmhouse design will compliment any theme.

Shown: HG2000-WFM



Elegant Designs Decorative Wood Serving Tray w/ Handles, "Mr. & Mrs."



Farmhouse Style Wooden Serving Tray

White Wash Finish

Use to serve food, drinks, appetizers, dessert, charcuterie boards, breakfast in bed and more!

Perfect for a variety of home décor purposes and makes for an excellent centerpiece for your dining table, kitchen counter, coffee table, or ottoman.

On-trend farmhouse design will compliment any theme.

Shown: HG2000-WMM



# LHD-5058-AB

#### Lalia Home Asymmetrical Marble & Metal Desk Lamp



Round Marble Base

Antique Brass Metal Accents

Black Matte Angled Metal Shade

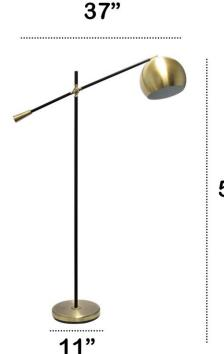
**24"** On/Off Switch Located on Cord

Uses 1 x 60-Watt Type A Medium Base Bulb

6' Clear Cord

### LHF-5015

#### Lalia Home Black Matte Swivel Floor Lamp with Inner White Dome Shade



59"

Antique Brass Finish Also Available in Brushed Nickel

Black Matte Accents

Foot Switch on Cord

Uses 1 x 60-Watt Type A Medium Base Bulb

Top Pole Pivots Vertically

6' Black Cord

Some Assembly Required

Also Available In:

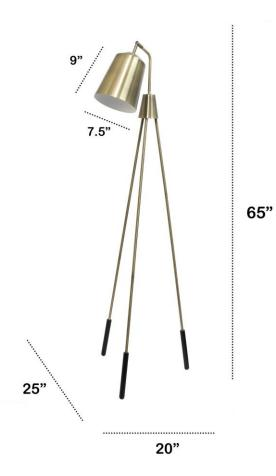


LHF-5015-BN

Shown: LHF-5015-AB

# LHF-5016-AB

#### Lalia Home Industrial 1 Light Tripod Floor Lamp with Interior White Spotlight



Polished Antique Brass Finish

Cylindrical Antique Brass Shade

Rotary Switch on Cord

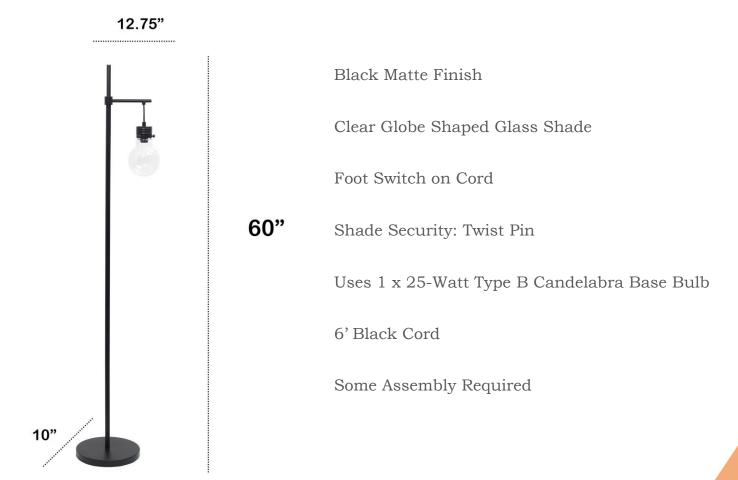
Uses 1 x 60-Watt Type A Medium Base Bulb

9' Black Cord

Some Assembly Required

# LHF-5018-BK

Lalia Home Black Matte 1 Light Beacon Floor Lamp with Clear Glass Shade



# LHF-5020-RB

#### Lalia Home Vintage Arched 1 Light Floor Lamp with Iron Mesh Shade



Rustic Red Bronze Finish

Bell Shaped Metal Mesh Shade


Foot Switch on Cord

Adjustable Height

Uses 1 x 60-Watt Type A Medium Base Bulb For full vintage look, Type T45 Edison bulb is recommended

6' Black Cord

Some Assembly Required



### LHF-5021

#### Lalia Home Swing Arm Floor Lamp with Clear Glass Cylindrical Shade



Black Matte Finish

Also Available in Chrome, Rose Gold, White

Cylindrical Clear Glass Shade

Top Pole Pivots Vertically

56"

Uses 1 x 60-Watt Type A Medium Base Bulb

Foot Switch on Cord

5' Cord



Shown: LHF-5021-BK

### LHF-5022

#### Lalia Home Modern Farmhouse 1 Light Floor Lamp



Shown: LHF-5022-AB

Polished Antique Brass Finish Also Available in Matte Restoration Bronze

Round Metal Cage Shade

Uses 1 x 60-Watt Type A Medium Base Bulb For full vintage look, Type T45 Edison bulb is recommended

Foot Switch on Cord

5' Black Cord

Some Assembly Required

Also Available In:



#### Lalia Home Geometric Matte Wired Table Lamp with Fabric Shade

14"

Geometric Metal Base
Available in Black Matte or White Matte

Fabric Tapered Shade

Uses 1 x 60-Watt Type A Medium Base Bulb

Rotary Switch on Socket

6' Cord

23.5"

Shown: LHT-5024-BK

Also Available In:



LHT-5024-WH

#### Lalia Home Matte 1 Light Beacon Table Lamp with Clear Glass Shade



Black Matte Metal Base
Available in White Matte

Clear Globe Glass Shade

Shade Security: Twist Pin

Uses 1 x 25-Watt Type B Candelabra Base Bulb

5' Cord

Shown: LHT-5027-BK





LHT-5027-WH

# LHT-5029-RB

#### Lalia Home Vintage Arched Table Lamp with Iron Mesh Shade



Rustic Red Bronze Finish

Bell Shaped Metal Mesh Shade

On/Off Switch on Cord

Adjustable Height

Uses 1 x 60-Watt Type A Medium Base Bulb For full vintage look, Type T45 Edison bulb is recommended

6' Black Cord



# LHT-5030-RB

#### Lalia Home Rustic Caged Shade Table Lamp



Rustic Red Bronze Finish

Round Metal Cage Shade

On/Off Switch on Cord

Uses 1 x 60-Watt Type A Medium Base Bulb For full vintage look, Type T45 Edison bulb is recommended

6' Black Cord

#### Lalia Home Mid Century Curved Table Lamp with Dome Shade



Polished Antique Brass Finish Also Available in Polished Brushed Nickel

Metal Dome Shade

Uses 1 x 40-Watt Type G16.5 Base Bulb

On/Off Switch on Cord

5' Black Cord

Shown: LHT-5031-AB





LHT-5031-BN

#### Lalia Home Old World Globe Glass Table Lamp

7.75"



Black Matte Metal Base

Also Available Polished Brushed Nickel and Matte Gold

Clear Globe Glass Shade

Uses 1 x 40-Watt Type A Medium Base Bulb

10"

5' Cord

On/Off Switch on Cord

Shown: LHT-5032-BK

Also Available In:







LHT-5032-MG

#### Lalia Home Arched Metal Cage Table Lamp

20"

#### 11"



Polished Antique Brass Finish

Also Available in Black Matte, Polished Brushed Nickel, Chrome, Rose Gold

Round Metal Cage Shade

Uses 1 x 60-Watt Type A Medium Base Bulb

On/Off Switch on Cord

5' Cord

Shown: LHF-5061-AB

#### Also Available In:









LHF-5032-CH

LHF-5032-RG

### Simple Designs Round Concrete Table Lamp



Gray Concrete Base

Black Fabric Tapered Shade Also Available in Gray or White

Uses 1 x 60-Watt Type A Medium Base Bulb

Shade Security: Socket Nut

Rotary Switch on Cord

Shown: LT2058-BLK





#### Simple Designs Pinnacle Concrete Table Lamp



Gray Concrete Base

Black Fabric Drum Shade Also Available in Gray or White

Uses 1 x 40-Watt Type B Candelabra Base Bulb

Shade Security: Socket Nut

Rotary Switch on Cord

Shown: LT2059-BLK

#### Also Available In:





#### Simple Designs Geometric Concrete Mini Lamp



Gray Concrete Base

Black Fabric Drum Shade Also Available in Gray or White

Uses 1 x 40-Watt Type B Candelabra Base Bulb

Shade Security: Socket Nut

Rotary Switch on Cord

Shown: LT2060-BLK

Also Available In:



#### Simple Designs Mini Chrome Table Lamp with Angled Fabric Shade



Metal Chrome Base

Angled Fabric Shade

Shade Security: Socket Nut

Uses 1 x 40-Watt Type B Candelabra Base Bulb

Rotary Switch on Cord

Shown: LT2061-BLK



#### Simple Designs Mini Chrome Table Lamp with Squared Empire Fabric Shade



Metal Chrome Base

Square Tapered Fabric Shade

Shade Security: Socket Nut

Uses 1 x 40-Watt Type B Candelabra Base Bulb Can Use 1 x G16.5 Globe Shape Bulb

Rotary Switch on Cord

Shown: LT2062-BLK



#### Simple Designs Round Prism Mini Table Lamp with Matching Fabric Shade



Geometric Ceramic Base

Matching Fabric Shade

Shade Security: Socket Nut

Uses 1 x 60-Watt Type A Medium Base Bulb

Rotary Switch on Cord

Shown: LT2065-BLK

