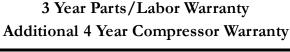
# BEVERAGE-AIR

Project:	AIA#
Item:	
Location:	SIS#
Approved:	

## **CHEF BASE FREEZER**

WTFCS60HC Two Drawer With Extended Top Chef Base Hydrocarbon Series



#### CABINET CONSTRUCTION

- Stainless steel front, sides, drawers and grille (galvanized back & bottom)
- Interior liner is made of corrosion resistant aluminum
- 64" Extended top has full marine edge to prevent spills from dripping over sides
- Full electronic control
- One-piece, snap-in magnetic drawer gasket
- 12-Gauge stainless steel drawer slides with Delrin® rollers rated at 275 lbs
- Lifetime warranty on all drawers and slides
- Heavy duty, fire-proof, reinforced insulated 16 gauge top
- No heat shield required (must adhere to proper clearance per owners manual)
- Accommodates 6" deep full size food service pans (not included)
- Self-closing drawer feature
- Compressor available on left or right, specify at time of unit order
- 3" Casters, 2 with brakes standard

#### **REFRIGERATION SYSTEM**

- Uses environmentally friendly, energy efficient R290 refrigerant, and meets all regulatory requirements for CARB, SNAP, DOE & more
- Adaptive defrost
- Non-electric defrost with hot gas condensate evapoation
- Maintains product temperature -10°F



#### **OPTIONS & ACCESSORIES**

- Stainless steel back
- Stainless steel interior
- Additional pan supports
- 6" Adjustable legs, 6" seismic legs
- 6" Casters
- Gasket guards

- Flat top overhang (up to 6" overhang on each side)
- Remote option\* (refrigerant must be specified at time of order, see note on back on page)



Please verify qualifying units by visiting: www.energystar.gov/cfs

3779 Champion Blvd., Winston-Salem, NC 27105 1-888-845-9800 Fax: 1-336-245-6453 Beverage-Air.com Sales@bevair.com

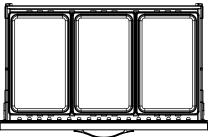




# **BEVERAGE-AIR**.

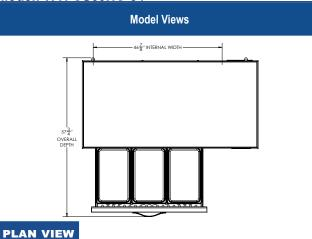
WTFCS60HC-64	
EXTERNAL DIMENSIONAL DATA	
64"	
34 3/4"	
24 3/8"	
2	
57 3/4"	
40 3/8" x 6 1/2"	
INTERNAL DIMENSIONAL DATA	
11.55	
46 7/8"	
26"	
16 3/8"	
ELECTRICAL DATA	
6.50	
REFRIGERATION DATA	
3/4	
2312	
WEIGHT DATA	
525 lbs	
27"	
78"	
38"	

\*NOTE: Remote units are field wired and comes with 6" legs. Refrigerant must be specified at time of order.



(Per drawer)

#### **Chef Base Freezer** Model: WTFCS60HC-64



### - 64"OVERALL WIDTH -1 24<sup>3</sup>/<sub>8</sub>" DRW OPt OVERALL HEIGHT 0 <u>\_\_\_</u> 3 3 Ð 403 DRAWER OPENING 60" OVERALL CABINET WIDTH **ELEVATION VIEW** 34<sup>3</sup>/<sub>4</sub>" OVERALL DEPTH $16\frac{3}{8}$ INTERNAL HEIGHT ()n - 26" INTERNAL DEPTH -SIDE VIEW

#### **\*ELECTRICAL CONNECTION**



Units pre-wired at factory 115/60/1 **NEMA 5-15P** and include 8' long cord and plug set.



an Ali Group Company

